Technical sheet:

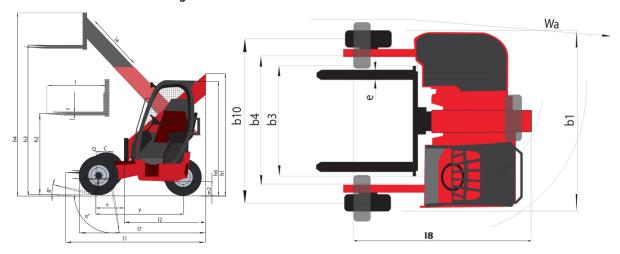
TMT 27P ST5





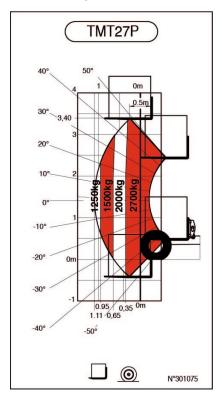
		TMT 27P ST 5 Crea	TMT 27P ST5 Created on July 21, 2022 at 12:05:20 PM UTC	
	Technical characteristics		Metric	
1.1	Manufacturer		MANITOU	
1.2	Model Name		TMT 27P ST5	
1.2.1	Reach out equipment		Telescopic boom	
1.3	Power source		Diesel	
1.4	Operator type		Sitting	
1.5	Max. capacity	Q	2700 kg	
			500 mm	
1.6	Load centre of gravity	C		
1.8	Load distance, centre of drive axle to fork	X	-505 mm	
1.9	Wheelbase	У	1921 mm	
	Weight			
2.1	Service weight		2720 kg	
2.2	Weight on front axle (laden) / rear axle (laden)		4090 kg / 1330 kg	
2.3	Weight on front axle (Unladen) / rear axle (Unladen)		920 kg / 1800 kg	
	Wheels			
3.1	Tyres type		Pneumatic	
3.2	Dimensions of front wheels		280/60-15,5	
3.3	Dimensions of rear wheels		280/60-15,5	
3.5	Number of front wheels / rear wheels		2 / 1	
3.5.2	Drive wheels (front / rear)		2 / 1	
3.6	Front wheel gauge	b10	2070 mm	
	Dimensions			
4.2	Height telescopic boom lowered	h1	2268 mm	
4.4	Max. lifting height	h3	3380 mm	
4.3	Free lift	h2	1700 mm	
4.5	Height telescopic boom extended	h4	3925 mm	
4.7	Height of overhead guard (cabin)	h6	2200 mm	
4.8	Seat height/stand height	h7	1220 mm	
4.19	Overall length	 I1	3590 mm	
4.21	Overall width	b1	2346 mm	
4.22	Forks section / width / length	s / e / l	45 mm x 125 mm / 2000 mm	
4.23	Fork carriage ISO 2328 (class/form) A/B	37671	FEM 2A	
		h2	1270 mm	
4.24	Fork carriage width	b3		
4.26	Distance between wheel arms/loading surfaces	b4	1519 mm	
4.28	Maximum horizontal extension at COG 600	14	2100 mm	
4.32	Ground clearance at centre of wheelbase	m2	278 m	
4.37	Overall length (without forks)	17	1590 mm	
4.34	Aisle width for 800 x 1200 pallet lengthways	Ast	4640 mm	
4.35	Turning radius	Wa	3215 mm	
4.36	Internal turning radius (over tyres)	b13	387 mm	
	Performances			
5.1	Travel speed (laden / unladen)		11 km/h / 11 km/h	
5.2	Lifting speed (laden / unladen)		0.24 m/s / 0.25 m/s	
5.3	Lowering speed (laden / unladen)		0.29 m/s / 0.31 m/s	
5.10	Service brake		Hydraulic brakes by loss of pressure	
5.9	Acceleration time (laden / unladen)		4.90 s / 3.80 s	
	Engine			
7.1	Engine brand / norm		Kubota - Stage V	
7.2	Engine power according to ISO 1585		37 kW	
7.3	Rated speed		2700 rpm	
7.4	Number of cylinders / Capacity of cylinders		3 - 1826 cm ³	
8.1	Type of drive control		Mechanical	
7.5	Fuel consumption according to VDI cycle		5.60 l/h	
	Miscellaneous			
8.2	Working hydraulic pressure for attachments		270 bar	
8.3	Oil flow rate for attachments		50 l/min	
8.4	Measured/guaranteed mean noise level at the ear of the operator		30 I/Min 104 dB	
0.4	Sound level at the driver's ear according to DIN 12 053		83 dB	

TMT 27P ST5 - Dimensional drawing

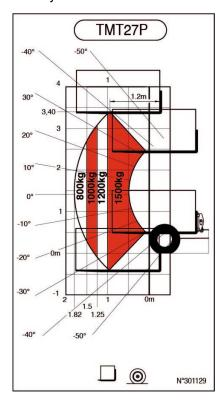


TMT 27P ST5 - Load chart

Machine on tyres with forks Metric



Machine on tyres with forks LC 1200 mm Metric







Siège Social 430 rue de l'Aubinière - 44150 Ancenis Cedex - France Tel: +33(0)2 40 09 10 11 - Fax: +33 (0)2 40 09 10 97 www.manitou.com



This brochure describes versions and configuration options for Manitou products which may be fitted with different equipment. The equipment described in this brochure may be standard, optional or not available depending on version. Manitou reserves the right to change the specifications shown and described at any time and without prior warning. The manufacturer is not liable for the specifications given. For more information, contact your Manitou dealer. Non-contractual document. Product descriptions may differ from actual products. List of specifications is not comprehensive. The logos and visual identity of the company are the property of Manitou and may not be used without authorisation. All rights reserved. The photos and diagrams contained in thisbrochure are provided for information only.

MANITOU BF SA - Limited company with board of directors - Share capital: 39,668,399 euros - 857 802 508 RCS Nantes