Technical sheet:

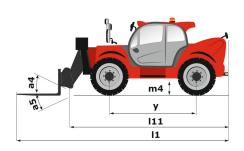
MT 1440 ST5



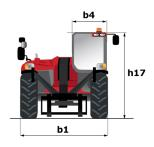


	MT 1440 ST5 Created on July 21, 2022 at 11:38:31 A
Capacities	Metric
Max. capacity	4000 kg
Max. lifting height	13.53 m
Max. outreach	9.46 m
treakout force with bucket	7895 daN
Veight and dimensions	
overall length to carriage	l11 6.13 m
Overall width	b1 2.42 m
Overall height	h17 2.45 m
/heelbase	y 3.07 m
round clearance	m4 0.37 m
verall cab width	b4 0.89 m
ilt-up angle	a4 12 °
ilt-down angle	a5 114°
xternal turning radius (over tyres)	Wa1 3.97 m
Inladen weight (with forks)	10940 kg
yres type	Pneumatic
tandard tyres	Alliance 400/80 - 24 - 162A8
orks length / width / section	1/e/s 1200 mm x 125 mm / 50 mm
reformances	17 C7 3 1200 Hilli X 123 Hilli 7 30 Hilli
ifting	16 s
	12.40 s
owering xtension	
	17.30 s
etraction	13 s
rowd	4.30 s
lump	4 s
ingine	Doub
ingine brand	Deutz
ingine norm	Stage V
ingine model	TCD 3.6L
lumber of cylinders / Capacity of cylinders	4 - 3621 cm³
C. Engine power rating - Power (kW)	100 Hp / 75 kW
fax. torque / Engine rotation	410 Nm @ 1600 rpm
rawbar pull (Laden)	9930 daN
ransmission	
ransmission type	Torque converter
lumber of gears (forward / reverse)	4 / 4
fax. travel speed	24.90 km/h
arking brake	Automatic parking brake
ervice brake	Oil-immersed multi-discs braking on front & re
lydraulies	
lydraulic pump type	Gear pump
lydraulic flow / Pressure	167 l/min / 270 bar
ank capacities	
ngine oil	10
ydraulic oil	135
uel tank	140 l
EF tank capacity	22.60
oise and vibration	
oise at driving position (LpA)	79 dB
loise to environment (LwA)	106 dB
fibration on hands/arms	< 2.50 m/s ²
Aiscellaneous	* £.00 III/0
teering wheels (front / rear)	2/2
Drive wheels (front / rear)	2/2
Safety cab homologation	Cabin ROPS - FOPS Level 2
Controls	JSM

MT 1440 ST5 - Dimensional drawing

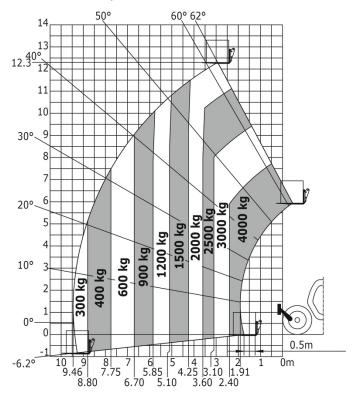




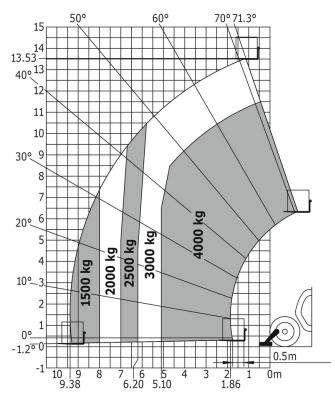


MT 1440 ST5 - Load chart

Machine on tyres with forks - with levelling Metric



Machine on stabilizers with forks Metric







Siège Social 430 rue de l'Aubinière - 44150 Ancenis Cedex - France Tel: +33(0)2 40 09 10 11 - Fax: +33 (0)2 40 09 10 97 www.manitou.com



This brochure describes versions and configuration options for Manitou products which may be fitted with different equipment. The equipment described in this brochure may be standard, optional or not available depending on version. Manitou reserves the right to change the specifications shown and described at any time and without prior warning. The manufacturer is not liable for the specifications given. For more information, contact your Manitou dealer. Non-contractual document. Product descriptions may differ from actual products. List of specifications is not comprehensive. The logos and visual identity of the company are the property of Manitou and may not be used without authorisation. All rights reserved. The photos and diagrams contained in thisbrochure are provided for information only.

MANITOU BF SA - Limited company with board of directors - Share capital: 39,668,399 euros - 857 802 508 RCS Nantes