Technical sheet:

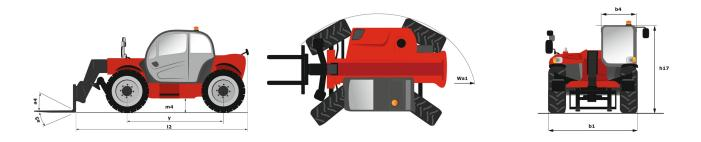
## **MT 1335 EASY ST5**





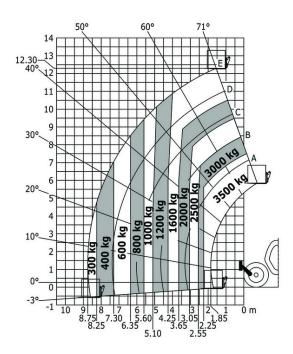
	MT 1335 EASY ST5 Created or	n July 21, 2022 at 11:35:54 AM UTC
Capacities		Metric
Max. capacity		3500 kg
Max. lifting height		12.55 m
Max. outreach		8.75 m
Breakout force with bucket		6500 daN
Weight and dimensions		
Overall length to carriage	I11	5.86 m
Overall width	b1	2.27 m
Overall height	h17	2.42 m
Wheelbase	у	2.88 m
Ground clearance	m4	0.42 m
Overall cab width	b4	0.88 m
Tilt-up angle	a4	12 °
Tilt-down angle	a5	114 °
External turning radius (over tyres)	Wa1	3.65 m
Unladen weight (with forks)	Hui	9200 kg
Tyres type		Pneumatic
Standard tyres		Alliance 400/80 - 24 - 162A8
Forks length / width / section	1/e/s	1200 mm x 125 mm / 45 mm
Performances	1/6/3	1200 Hilli X 123 Hilli / 43 Hilli
Lifting		9.80 s
		9.00 S 8 S
Lowering		14 s
Extension		
Retraction		10.20 s 5 s
Crowd		
Dump		3.80 s
Engine		Davita
Engine brand		Deutz
Engine norm		Stage V
Engine model		TD 3.6 L
Number of cylinders / Capacity of cylinders		4 - 3621 cm³
I.C. Engine power rating - Power (kW)		75 Hp / 55.40 kW
Max. torque / Engine rotation		340 Nm @ 1600 rpm
Drawbar pull (Laden)		7850 daN
Transmission		
Transmission type		Torque converter
Number of gears (forward / reverse)		4 / 4
Max. travel speed		24.90 km/h
Parking brake		Automatic parking brake
Service brake	Oil-imme	rsed multi-discs braking on front & rear axles
Hydraulics		<u> </u>
Hydraulic pump type		Gear pump
Hydraulic flow / Pressure		125 l/min / 270 bar
Tank capacities		
Engine oil		10 l
Hydraulic oil		140 l
Fuel tank		120 l
Noise and vibration		
Noise at driving position (LpA)		78 dB
Noise to environment (LwA)		103 dB
Vibration on hands/arms		< 2.50 m/s <sup>2</sup>
Miscellaneous		
Steering wheels (front / rear)		2 / 2
Drive wheels (front / rear)		2 / 2
Safety / Safety cab homologation	Standa	ard EN 15000 / Cabin ROPS - FOPS Level 2
Controls		JSM

## MT 1335 easy ST5 - Dimensional drawing

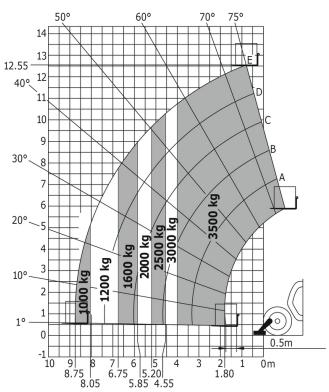


## MT 1335 easy ST5 - Load chart

Machine on tyres with forks - with levelling Metric



## Machine on stabilizers with forks Metric







Siège Social 430 rue de l'Aubinière - 44150 Ancenis Cedex - France Tel: +33(0)2 40 09 10 11 - Fax: +33 (0)2 40 09 10 97 www.manitou.com



This brochure describes versions and configuration options for Manitou products which may be fitted with different equipment. The equipment described in this brochure may be standard, optional or not available depending on version. Manitou reserves the right to change the specifications shown and described at any time and without prior warning. The manufacturer is not liable for the specifications given. For more information, contact your Manitou dealer. Non-contractual document. Product descriptions may differ from actual products. List of specifications is not comprehensive. The logos and visual identity of the company are the property of Manitou and may not be used without authorisation. All rights reserved. The photos and diagrams contained in thisbrochure are provided for information only.

MANITOU BF SA - Limited company with board of directors - Share capital: 39,668,399 euros - 857 802 508 RCS Nantes