Technical sheet:

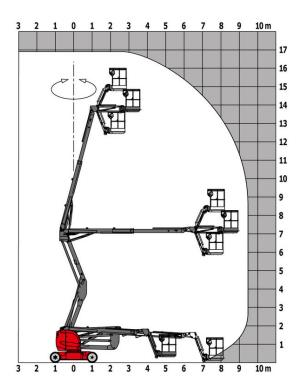
170 AETJ-L



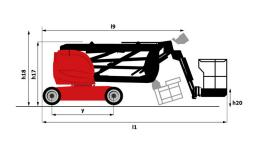
	-	. 14.32 AWI UTC
Capacities	Metric	
Working height	h21 16.90 m	
Platform height	h7 14.90 m	
Max. outreach	9.43 m	
Overhang	7 m	
Pendular arm rotation (top / bottom)	+65°/-65°	
Platform capacity	Q 200 kg	
Turret rotation	355 °	
Platform rotation (right / left)	66°/59°	
Number of people (inside / outside)	2/2	
Weight and dimensions		
Platform weight*	6910 kg	
Platform dimensions (length x width)	lp / ep 1.20 m x 0.92 m	
Overall width	b1 1.75 m	
Overall length	l1 6.84 m	
Overall height	h17 1.97 m	
Overall length (stowed)	117 1.37 III	
Overall height (stowed)	h18 2.04 m	
Floor height (access)	h20 0.40 m	
- , ,		
Jib length	l13 1.26 m	
Counterweight offset (turret at 90°)	a7 0.08 m	
Internal turning radius (over tyres)	b13 2 m	
External turning radius	Wa3 4.30 m	
Tailswing	0.08 m	
Ground clearance at centre of wheelbase	m2 0.14 m	
Wheelbase	y 2 m	
Performances	5 km/h	
Drive speed - stowed		
Drive speed - raised	0.60 km/h	
Gradeability	22 %	
Permissible leveling	3 °	
Wheels		
Tyres type	Solid non-marking tire	
Dimensions of front wheels / rear wheels	0,60x0,19m - 0,60x0,1	19m
Drive wheels (front / rear)	0/2	
Steering wheels (front / rear)	2/0	
Braking wheels (front / rear)	0 / 2	
Engine/Battery		
Electric engine power rating	2 x 4.50 kW	
Electric Pump	3.70 kW	
Battery / Batteries capacity	48 V / 240 Ah	
Integrated charger (V / A)	48 V / 30 A	
Miscellaneous		
Number of cycles with STD Battery (HIRD)	46	
Ground Pressure	16.60 dan/cm2	
Hydraulic Pressure	210 bar	
Hydraulic tank capacity	151	
Vibration on hands/arms	< 2.50 m/s ²	
Standards compliance		
This machine is in compliance with:	European directives: 2006/42/EC- M EN280:2013) - 2004/108/EC (EMC (Low voltage)	lachinery (revised C) - 2006/95/EC

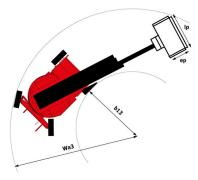
170 AETJ-L - Load chart

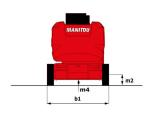
Load Chart metric



170 AETJ-L - Dimensional drawing







Equipment

230V Predisposition Audible alarm and illuminated indicator lamp (leveling, overload, lowering) Battery charge indicator lamp CAN bus technology Emergency stop button in platform and on frame Horn in the platform Hour meter Integrated diagnostic assistance Manual emergency lowering Multi-voltage integrated charger Negative-type braking on rear wheels Non-marking rubber tyres Pendular arm Platform with open-work floor Proportional controls Slinging and securing rings Tool box in platform Traction battery Travel possible at maximum height

Optional 110 or 230V plug with differential circuit breaker Beep on every movement Beep upon travel Biodegradable oil Centralized recharging of battery Cold weather kit Cold weather protection oil Highly capacity battery Lights Maintenance-free battery Personalized paintwork Protective cover for control panel SMS : Safe Man System Safety harness Water predisposition Working headlight in platform





Siège Social 430 rue de l'Aubinière - 44150 Ancenis Cedex - France Tel: +33(0)2 40 09 10 11 - Fax: +33 (0)2 40 09 10 97 www.manitou.com



This brochure describes versions and configuration options for Manitou products which may be fitted with different equipment. The equipment described in this brochure may be standard, optional or not available depending on version. Manitou reserves the right to change the specifications shown and described at any time and without prior warning. The manufacturer is not liable for the specifications given. For more information, contact your Manitou dealer. Non-contractual document. Product descriptions may differ from actual products. List of specifications is not comprehensive. The logos and visual identity of the company are the property of Manitou and may not be used without authorisation. All rights reserved. The photos and diagrams contained in thisbrochure are provided for information only.

MANITOU BF SA - Limited company with board of directors - Share capital: 39,668,399 euros - 857 802 508 RCS Nantes